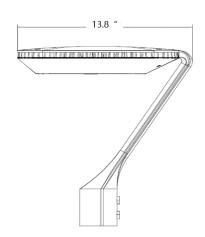
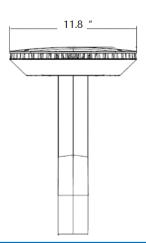


Post Top Area Light







General Description:

The EX-LITE PTS Post Top Area Light is the most state-of-theart LED outdoor fixture for high end area lighting like hotel and restaurant applications.

Construction:

- -Stylish low-profile body that minimizes wind load and retains aesthetic pleasing appearance.
- -Corrosion resistant polyester powder coat finish, available in custom colors
- -Cast aluminum structure that resists high shock and vibration
- -Integrated cooling fins maximize heat capacity

Mounting:

-Fit into any pole less than 2 $\frac{1}{2}$ " with only two hex bolts.

Electrical:

- -High Power Factor, low THD UL listed driver with 5KV surge protection.
- -Universal line voltage input 120-277V, 347/480V optional
- -FCC compliant
- -0-10V dimmable optional

Optical:

- -IES Type II, Type III, Type IV and Type V distribution patterns
- -Optics are interchangeable and easily replaceable
- -Full range CCT from 3000K to 5000K

Warranty:

-5 years' warranty for complete fixture

Listings:

 ETL

FCC

DLC

RoHs IP65









Ordering Information:

Family Model	Wattage	ССТ	Optic	Color	Mounting	Input Voltage
PTS	50W =50W	50K =5000K	(blank)=Type IV	(blank)=Bronze, Std	(blank)=Post-Top Mount, Std	(blank)=120-277V, Std
	100W =100W	40K =4000K	T5 =Type V	BL =Black	SF =Slipfitter	HV =347-480V
		30K =4000K	T3=Type III	WH =White		
			T2=Type II	GR =Gray		

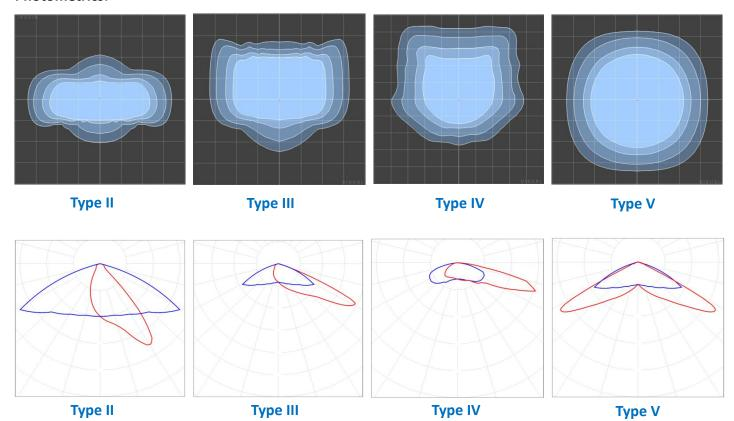
PROJECT NAME:	CATALOG NUMBER:		
NOTES:	FIXTURE TYPE:		



Specs:

Family Model	Wattage	Lumens	lm/W	сст	CRI
PTS-50W	50W	6,500lm	130lm/W	3000K/4000K/5000K	75+
PTS-100W	100W	13,000lm	130lm/W	3000K/4000K/5000K	75+

Photometrics:



Lighting Layout:

